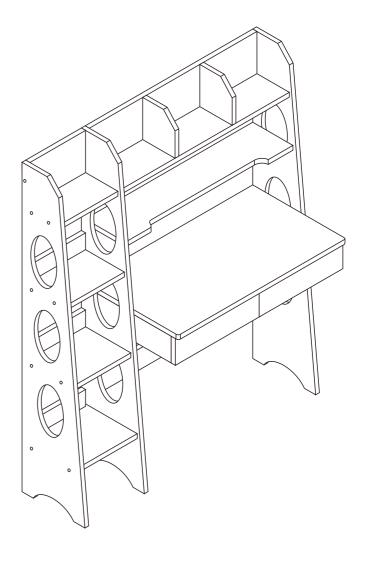


We pride ourselves on producing a range of quality products that are both packed with features and completely reliable. We are so confident in our products. If you have any questions, please feel free to contact us to ensure better servicefor you. Now you too can relax knowing

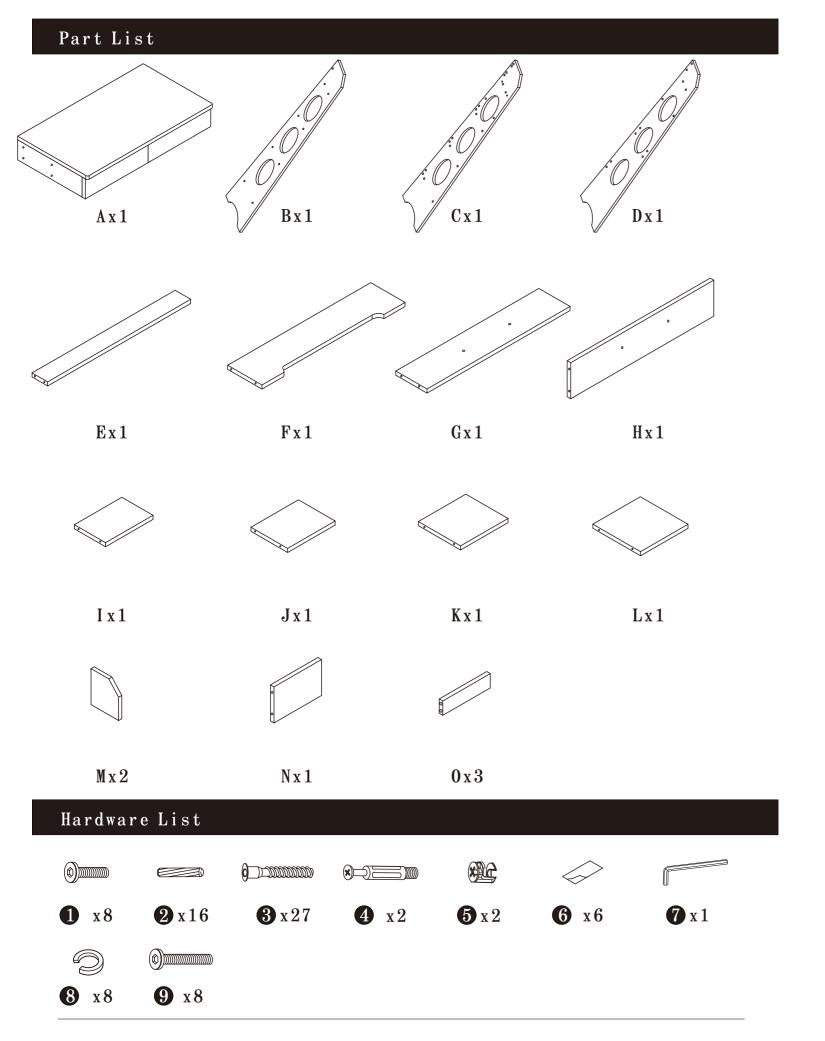
Coat rack



INSTRUCTION MANUAL

AFTER SALES SUPPORT

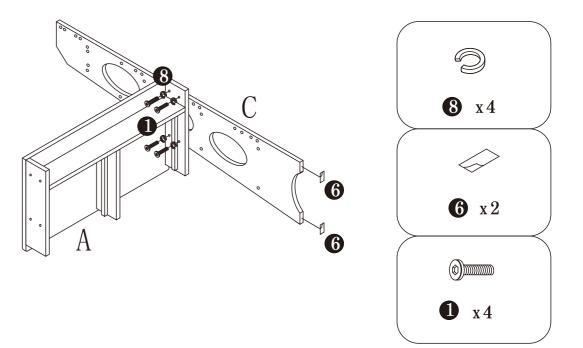
AFTER SALES SUPPORT



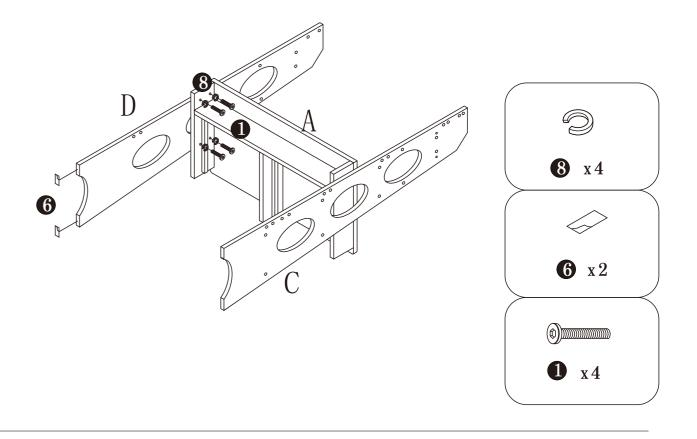
AFTER SALES SUPPORT

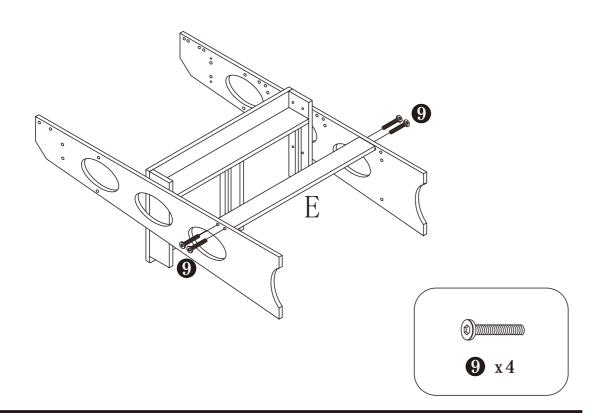
Assembly

STEP1

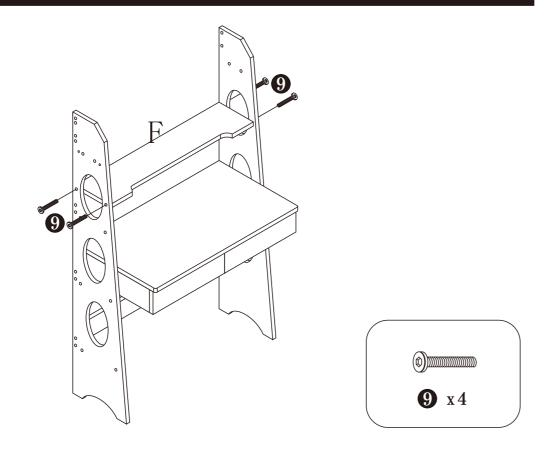


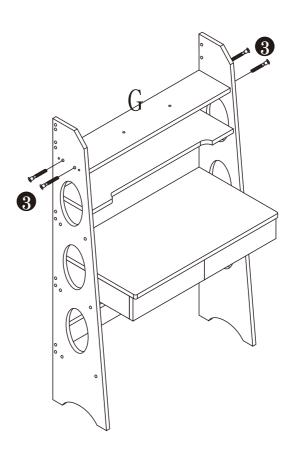
STEP2





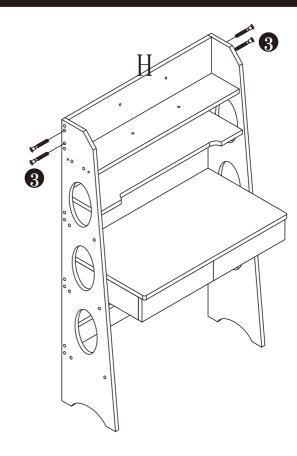
STEP4



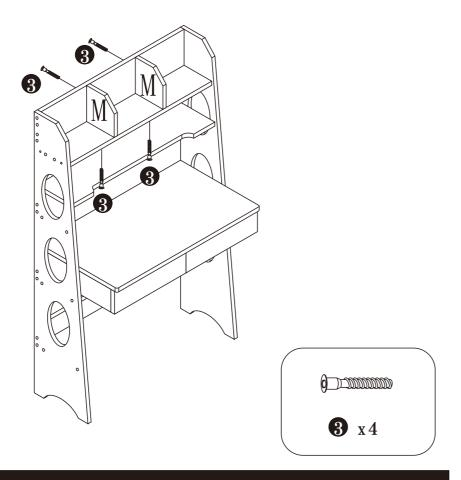


3 x4

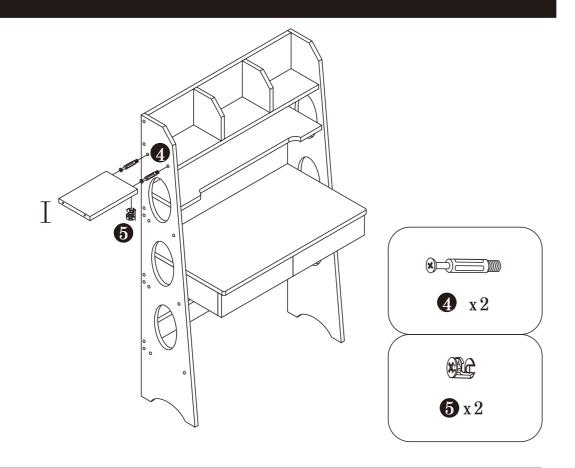
STEP6

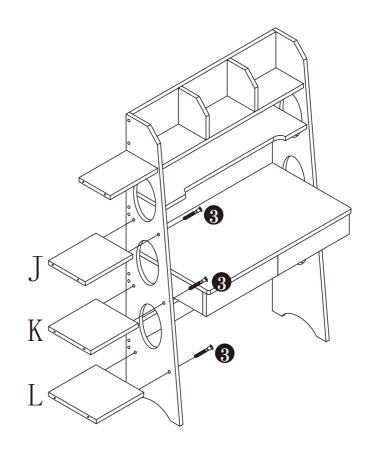


3 x4



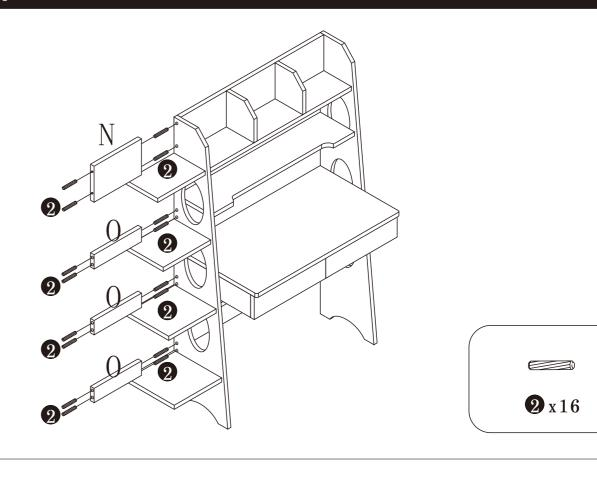
STEP8



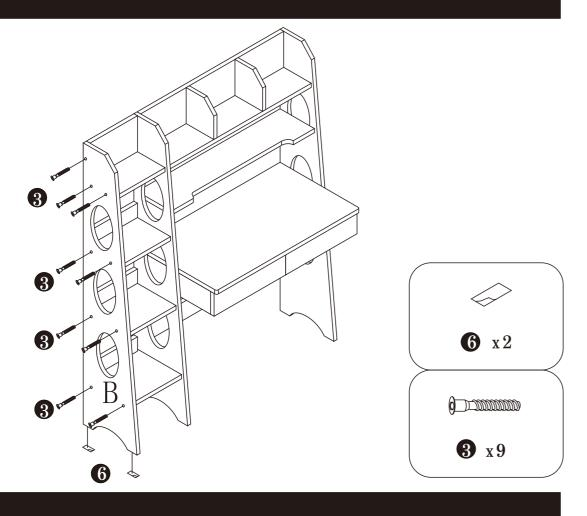


3 x6

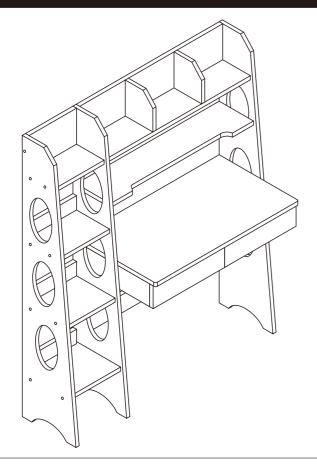
STEP10



STEP11



STEP12



Tips before you start

- 1 For the protection of your furniture, we recommend that the product is Placed on a protected surface during assembly to prevent any damage
- 2 Please check that all parts are present before you start the assembly of your furniture.
- 3 For ease and speed of assembly, we recommend that you identify all the parts required for each step before commencing with assembly
- 4 For larger items, please ensure that you have sufficient space and people (as indicate on page 1) to assemble your product safely.
- 5 We recommend that, where possible, all items are assembled near to the area in which they will be placed in use, to avoid moving the product unnecessarily.
- 6 During assembly please take care not to over-tighten hardware, as this may damage the product. Do not use power tools.
- 7 Always place the product on a steady and stable surface.
- 8 Do not stand on the product. Do not use the product as a stepladder.
- 9 This product is intended for indoor, household use only as it is a non-industrial product.
- After-sales service: Thank you for your support. In order to bring you a more pleasant shopping experience, you are welcome to provide valuable comments and suggestions, and you can contact us at any time after shopping. E-mail: 785898639@qq.com

Care and maintenance

✓ Please periodically check all things and re-tighten as necessary.
 ✓ To clean your item, please use a damp cloth and wipe clean.
 ✓ Never allow and kind of liquid to remain on your furniture.
 ✓ Please do not place hot items (eg. Hot drinks) directly on to the surface

AFTER SALES SUPPORT